### AMERICAN CHAMBER OF COMMERCE IN UKRAINE

# Results of the Chamber Survey on Potential Salary Increase

## February 2017



### **Questions of the Survey**



#### **1.** Please indicate sphere of your company:

- Agricultural;
- Banking and Finance;
- Energy;
- FMCG;
- Pharmaceutical industry;
- ICT;
- Legal;
- Manufacturing;
- Trade;
- Other, please specify.

#### 2. Does your company plan salary review in 2017?

- Yes, salaries will be reviewed and increased.
- There will be no additional salary increasing this year.
- To be decided.
- Your answer

#### 3. If you company plans to increase salaries, please specify when:

- January February 2017
- March April 2017
- May June 2017
- July August 2017
- September October 2017
- November December 2017
- Comments

### Questions of the Survey



#### 4. If you company plans to increase salaries, please specify in percent:

- Up to 5;
- 5-10%
- 11-12%
- 13-15%
- 15-20%
- Your answer:

#### 5. Did your company review salaries in 2016?

- Yes;
- No;
- Your answer

#### 6. If you company increased salaries in 2016, please specify when:

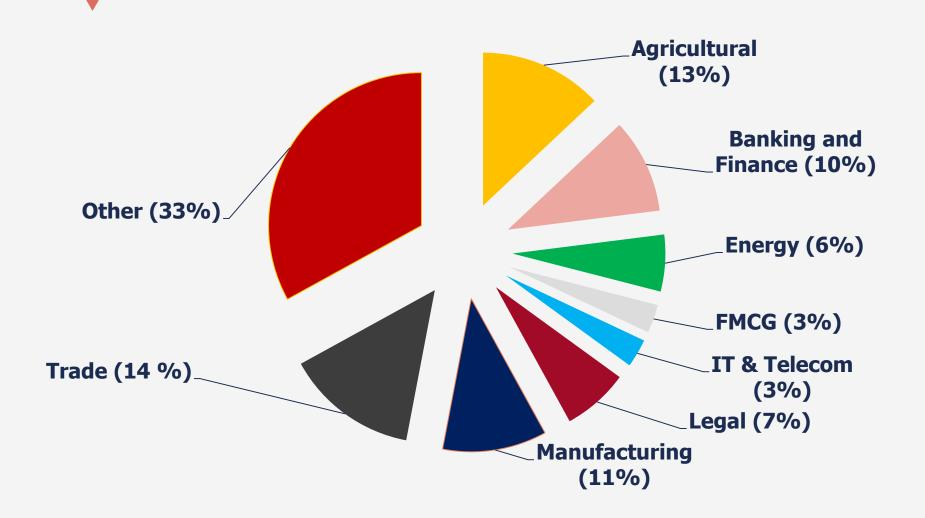
- January February 2016
- March April 2016
- May June 2016
- July August 2016
- September October 2016
- November December 2016
- Comments

#### 7. If you company increased salaries in 2016, please specify in percent:

- Up to 5;
- 5-10%
- 11-13%
- 12-15%
- 15-20%
- Your answer:

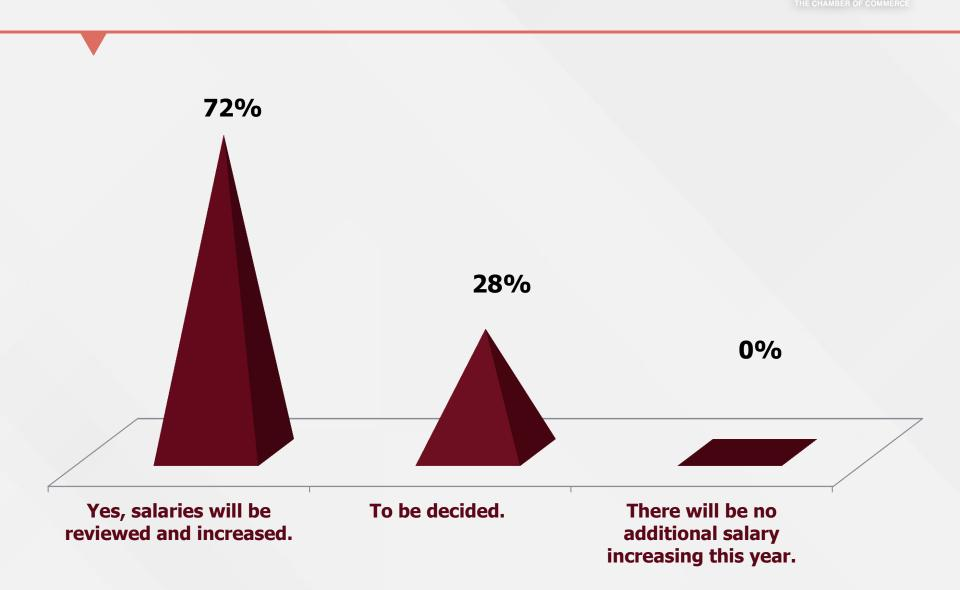
### **1.** Participants of the Survey by Spheres





\*Other: Real Estate Services, Insurance, Education, Government, Automotive sector.

### 2. Plans on salaries' review in 2017



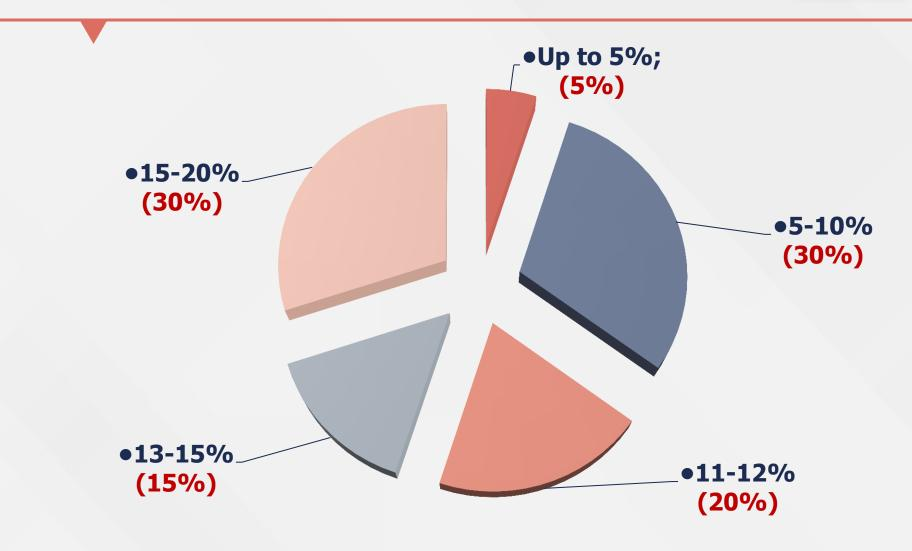
### 3. When the increase will be implemented:



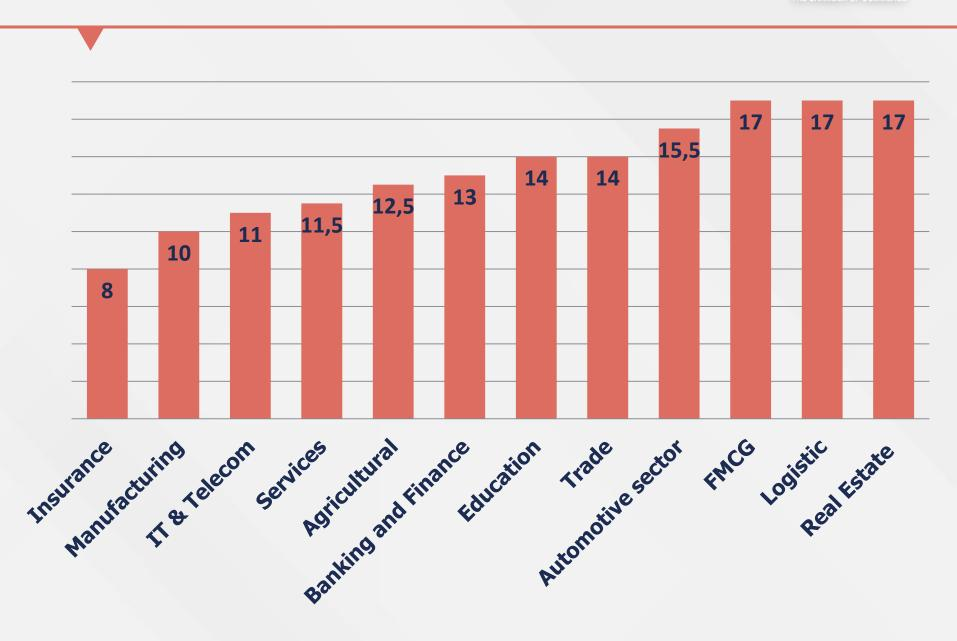


### 4. Percentage of increase in 2017:



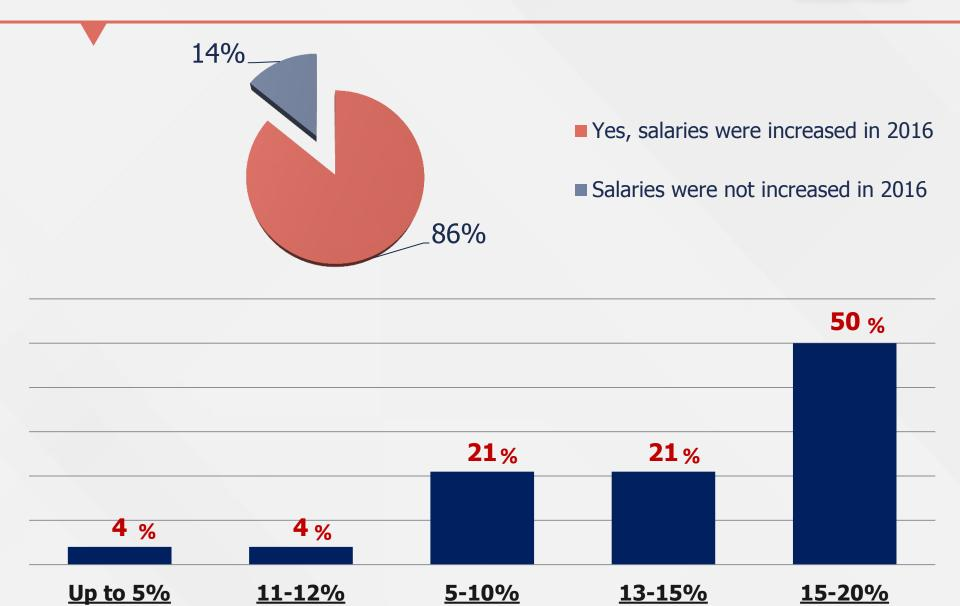


### 5. Salaries increase in 2017 by spheres (in %):



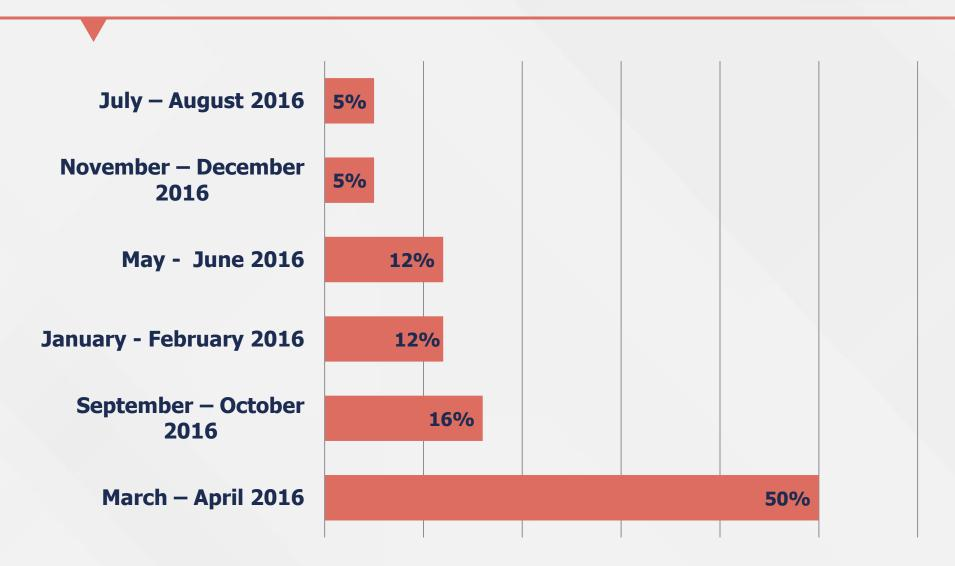
### 6. Salaries increase in 2016 (in %):





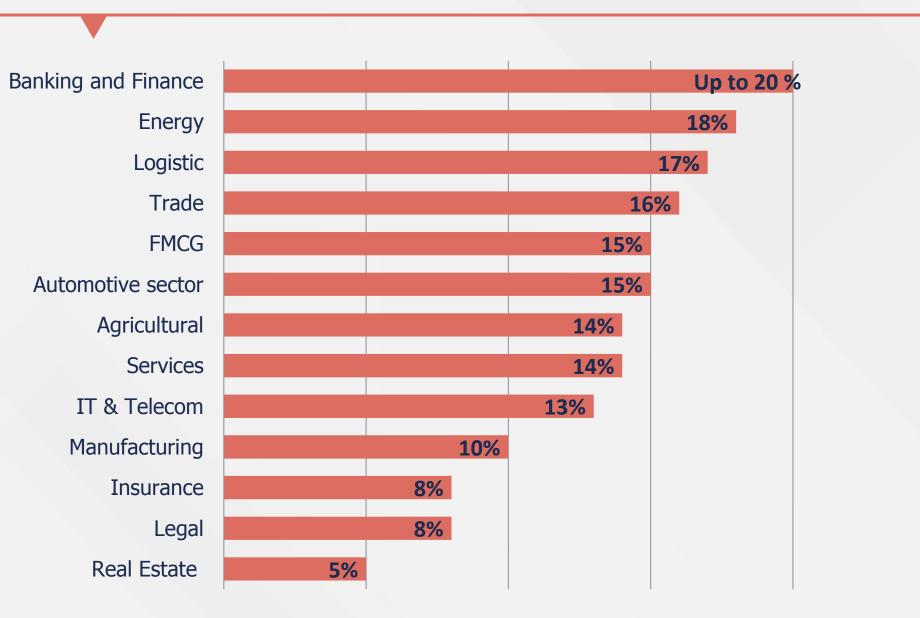
7. Month of implementation of the increase in 2016:





### 8. Salaries increase in 2016 by spheres (in %):





### 9. Comparison between 2016 to 2017 by spheres:



Spheres	2016	2017
Agricultural	14 %	12,5 %
Automotive sector	15 %	15,5 %
Banking and Finance	up to 20 %	13 %
FMCG	15 %	17 %
Insurance	8 %	8 %
IT & Telecom	13 %	11 %
Logistic	17 %	17 %
Manufacturing	10 %	10 %
Real Estate	5 %	17 %
Services	14 %	11,5 %
Trade	16 %	14 %

# THANK YOU!

